

For more information on sleep position for babies and reducing the risk of SIDS, contact the *Back to Sleep* campaign at:

Mail: 31 Center Drive, 31/2A32, Bethesda, MD 20892

Phone: 1-800-505-CRIB (2742)

Fax: (301) 496-7101


Web site: http://www.nichd.nih.gov/SIDS


Back to Sleep campaign sponsors include:

National Institute of Child Health and Human Development
Maternal and Child Health Bureau/HRSA
American Academy of Pediatrics • First Candle/SIDS Alliance
Association of SIDS and Infant Mortality Programs



National Institute of Child Health and Human Development NIH Pub. No. 05-7040 November 2005





If you use a blanket, place the baby with feet at the end of the crib. The blanket should reach no higher than the baby's chest. Tuck the ends of the blanket under the crib mattress to ensure safety.

Babies Sleep Safest on Their Backs.

One of the easiest ways to lower your baby's risk of SIDS is to put him or her on the back to sleep, for naps and at night. Health care providers used to think that babies should sleep on their stomachs, but research now shows that babies are less likely to die of SIDS when they sleep on their backs. Placing your baby on his or her back to sleep is the number one way to reduce the risk of SIDS.

Q. But won't my baby choke if he or she sleeps on his or her back?

A. No. Healthy babies automatically swallow or cough up fluids. There has been no increase in choking or other problems for babies who sleep on their backs.

Spread the Word!


Make sure everyone who cares for your baby knows the Safe Sleep Top 10! Tell grandparents, babysitters, childcare providers, and other caregivers to always place your baby on his or her back to sleep to reduce the risk of SIDS. Babies who usually sleep on their backs but who are then placed on their stomachs, even for a nap, are at very high risk for SIDS—so every sleep time counts!

Frjoy Your Baby!



Fast Facts About SIDS

- SIDS is the leading cause of death in infants between 1 month and 1 year of age.
- Most SIDS deaths happen when babies are between 2 months and 4 months of age.
- African American babies are more than 2 times as likely to die of SIDS as white babies.
- American Indian/Alaska Native babies are nearly 3 times as likely to die of SIDS as white babies.



What is SIDS?

SIDS stands for sudden infant death syndrome. This term describes the sudden, unexplained death of an infant younger than 1 year of age.

Some people call SIDS "crib death" because many babies who die of SIDS are found in their cribs. But. cribs don't cause SIDS.

What Should I Know About STDS?

Health care providers don't know exactly what causes SIDS, but they do know:



Babies sleep safer on their backs. Babies who sleep on their stomachs are much more likely to die of SIDS than babies who sleep on their backs.



Sleep surface matters. Babies who sleep on or under soft bedding are more likely to die of SIDS.



Every sleep time counts. Babies who usually sleep on their backs but who are then placed on their stomachs, like for a nap, are at very high risk for SIDS. So it's important for everyone who cares for your baby to use the back sleep position for naps and at night.



Communities across the nation have made great progress in reducing SIDS! Since the Back to Sleep campaign began in 1994, the SIDS rate in the United States has declined by more than 50 percent.

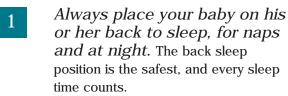


Always place your baby on his or her back to sleep.

What Can I Do to Lower My

Here are 10 ways that you and others who care for your baby can reduce the risk of SIDS.

Safe Sleep Top 10




Place your baby on a firm sleep surface, such as on a safetyapproved* crib mattress, covered by a fitted sheet. Never place your baby to sleep on pillows, quilts, sheepskins, or other soft surfaces.

> * For information on crib safety guidelines, contact the Consumer Product Safety Commission at 1-800-638-2772 or http://www.cpsc.gov.

- Keep soft objects, toys, and loose bedding out of your baby's sleep area. Don't use pillows, blankets, quilts, sheepskins, or pillow-like crib bumpers in your baby's sleep area, and keep all items away from your baby's face.
- Do not allow smoking around your baby. Don't smoke before or after the birth of your baby, and don't let others smoke around your baby.
- Keep your baby's sleep area close to, but separate from, where you and others sleep. Your baby should not sleep in a bed or on a couch or armchair with adults or other children, but he or she can sleep in the same room as you. If you bring your baby into bed with you to breastfeed, put him or her back in a separate sleep area, such as a bassinet, crib, cradle, or a bedside cosleeper (infant bed that attaches to an adult bed) when finished.
- Think about using a clean, dry pacifier when placing your infant down to sleep, but don't force the baby to take it. (If you are breastfeeding your baby, wait until your child is 1 month old or is used to breastfeeding before using a pacifier.)
- Do not let your baby overheat during sleep. Dress your baby in light sleep clothing, and keep the room at a temperature that is comfortable for an adult.
- Avoid products that claim to reduce the risk of SIDS because most have not been tested for effectiveness or safety.

- Do not use home monitors to reduce the risk of SIDS. If you have questions about using monitors for other conditions talk to your health care provider.
- Reduce the chance that flat spots will develop on your baby's head: provide "Tummy Time" when your baby is awake and someone is watching; change the direction that your baby lies in the crib from one week to the next; and avoid too much time in car seats, carriers, and bouncers.



Your baby needs Tummy Time! Place babies on their stomachs when they are awake and someone is watching. Tummy Time helps your baby's head, neck, and shoulder muscles get stronger and helps to prevent flat spots on the head.