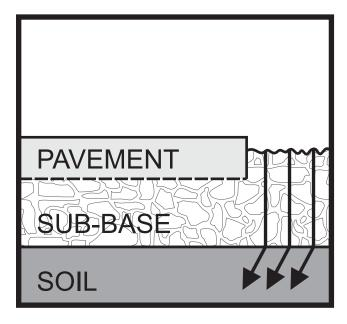
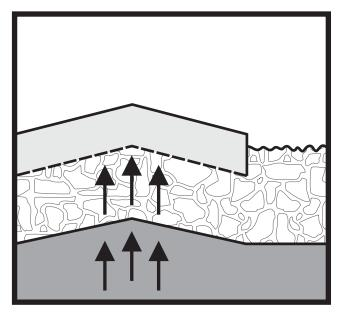
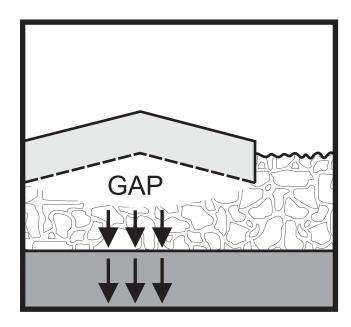
Birth of a Pothole



Potholes begin after snow or rain seeps into the soil below the road surface.



The moisture freezes when temperatures drop, causing the ground to expand and push the pavement up.



As temperatures rise, the ground returns to normal level but the pavement often remains raised. This creates a gap between the pavement and the ground below it.



When vehicles drive over this cavity, the pavement surface cracks and falls into the hollow space, leading to the birth of another pothole.

This information can be accessed on MDOT's Web site at www.michigan.gov/mdot